KENTRO DATA WALL REPORT



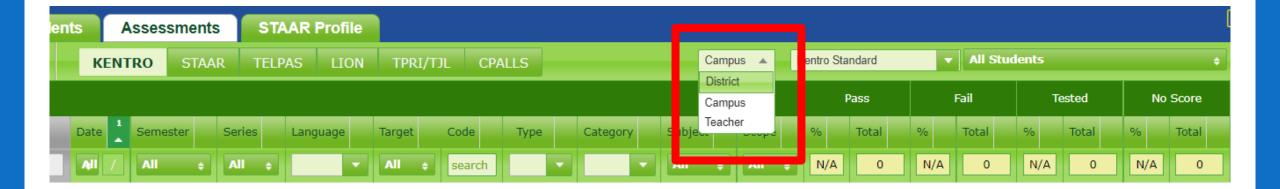
Gifted & Talented Department

1. Login to Tango Trends.

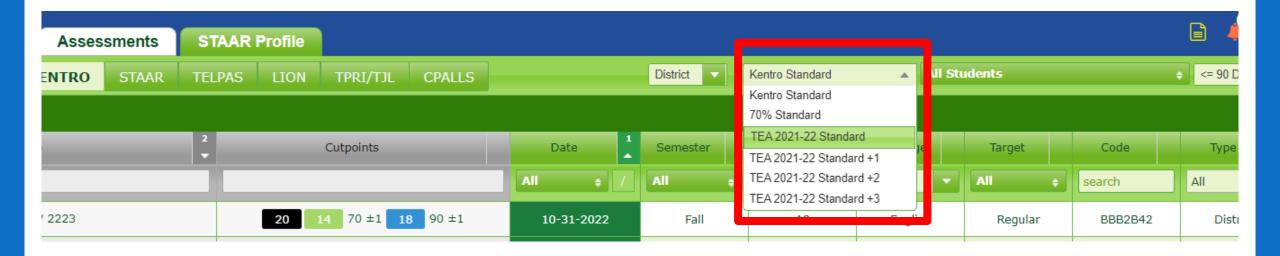
Welcome	
Login: principal@bisd.us	
Password:	

https://trends.tangosoftware.com/

2. Change from "Campus" to "District"



3. Change standard to "TEA 2021-22 Standard"



4. Under the Series column, select the latest set of assessments.

Inf	0	Staff Students Assessn	ments STAA	R Profile												
•	ORTIZ	Z EL Assessments KENTRO	STAAR TELPAS	5 LION	TPRI/TJL	CPALLS				District -	Ke	entro Standard		▼ All Stu	ıdents	
											_					
*		Title	2	_	Cutpoints			Date	1	Semester		Series		anguage	Target	Code
	×						A	ll 💠		All		A2 \$	I	I 🗾	All \$	search
1	•	🔊 🔂 G04 Reading EN 2-6W 2223		20	14 70 ±1 1	90 ±1		10-31-2022		Fall		🗸 All 🗙 Non	e 83	English	Regular	BBB2E
2		604 Reading SP 2-6W 2223		20	14 70 ±1 1	90 ±1		10-31-2022		Fall		🗌 A1	*	Spanish	Regular	FCBDD
3		📄 📄 G05 Reading SP 2-6W 2223		17	12 70 ±1 1	90 ±1		10-31-2022		Fall		Z A2		Spanish	Regular	904A8
4	t	G01 Math EN 2-6W 2223		10	7 70 ±1	9 90 ±1		10-28-2022		Fall				English	Regular	1B18C
5	•	G01 Math SP 2-6W 2223		10	7 70 ±1	9 90 ±1		10-28-2022		Fall				Spanish	Regular	B193C
6	•	G01 Reading EN 2-6W 2223		10	7 70 ±1	9 90 ±1		10-28-2022		Fall				English	Regular	B0869
7	•	G01 Reading SP 2-6W 2223		10	7 70 ±1	9 90 ±1		10-28-2022		Fall			-	Spanish	Regular	F2EFD
8		G02 Math EN SW 2-6W CPA 2223		27	19 70 ±1 2	25 90 ±1		10-28-2022		Fall		A2		English	Regular	6DA3C

• For example: A2= 2SW Checkpoints; B1= Benchmark 1

5. Under the Target column, select "Regular".

er	Series		Language		Target	Code
¢	B1 ÷		All	•	Regular 🛊	earch
I	B1		English		✓ All X None	C976
I	B1		Spanish		Alternate 2	D74D
1	B1		English		Regular	095A
I	B1		Spanish			5DFA
I	B1		English			28AB
I	B1		Spanish			1B47,

6. Depending on which subject/grade level you want to generate, you may use the "Subject" and/or "Scope" columns.

Inf	0	Staff Students Assessments	STAAR Profile						Ē
÷	ORTI	Z EL Assessments KENTRO STAAR T	ELPAS LION TPRI/TJL CPALLS		District	Kentro Standar	rd 🔻 All	Students	¢
1		Title	2 Cutpoints	Target	Code	Туре	Category	Subject	Scope
	×			All ¢	search	All	All	All 💠	3 selected 🛊
1	•	G04 Reading EN 2-6W 2223	20 14 70 ±1 18 90 ±1	Regular	BBB2B42	District	6 Weeks 2nd	Reading & Writing	501
2	•	G04 Reading SP 2-6W 2223	20 14 70 ±1 18 90 ±1	Regular	FCBDD2C	District	6 Weeks 2nd	Reading & Writing	G04
3	•	G05 Reading SP 2-6W 2223	17 12 70 ±1 16 90 ±1	Regular	904A89C	District	6 Weeks 2nd	Reading & Writing	G05
4	•	G03 Math EN SW 2-6W CPA 2223	37 26 70 ±1 34 90 ±1	Regular	9EA244B	District	6 Weeks 2nd	Mathematics	G03
5	•	G03 Math SP SW 2-6W CPA 2223	37 26 70 ±1 34 90 ±1	Regular	CD4AB9B	District	6 Weeks 2nd	Mathematics	G03
6	•	G03 Reading EN 2-6W 2223	19 14 70 ±1 18 90 ±1	Regular	7A224E9	District	6 Weeks 2nd	Reading & Writing	G03
7	•	G03 Reading SP 2-6W 2223	19 14 70 ±1 18 90 ±1	Regular	65533A4	District	6 Weeks 2nd	Reading & Writing	G03
8	•	G04 Math EN SW 2-6W CPA 2223	34 24 70 ±1 31 90 ±1	Regular	1C9E656	District	6 Weeks 2nd	Mathematics	G04
9	•	G04 Math SP SW 2-6W CPA 2223	34 24 70 ±1 31 90 ±1	Regular	A9D8310	District	6 Weeks 2nd	Mathematics	G04
10	•	G05 Math EN SW 2-6W CPA 2223	33 23 70 ±1 30 90 ±1	Regular	60FFFE9	District	6 Weeks 2nd	Mathematics	G05
11	•	G05 Reading EN 2-6W 2223	17 12 70 ±1 16 90 ±1	Regular	145E6EE	District	6 Weeks 2nd	Reading & Writing	G05
12	•	G03 Science EN 2-6W 2223	25 18 70 ±1 23 90 ±1	Regular	73A8082	District	6 Weeks 2nd	Science	G03
13	•	G05 Science EN 2-6W 2223	33 23 70 ±1 30 90 ±1	Regular	51FB6B8	District	6 Weeks 2nd	Science	G05

Middle Schools and High Schools: EOC subjects will be found in the Scope Column. Scroll down to find them.



7. Click on the row numbers of the assessments you wish to run the report for.

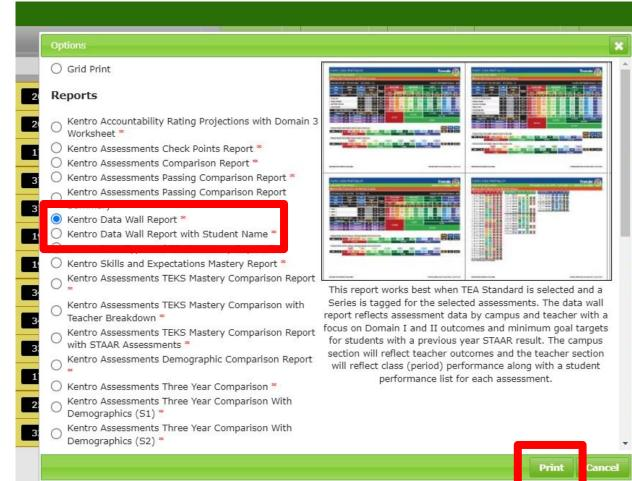
1		Title 2	Cutpo
	×		
1	•	📩 📩 G04 Math EN DBM1 2223	40 20 5
~	•	🔂 🔂 G04 Math SP DBM1 2223	40 20 5
3	•	📩 🔂 G04 RLA EN DBM1 2223	52 37 70
4	•	📩 📷 G04 RLA SP DBM1 2223	52 37 7

• Selected tests should now be highlighted in yellow.

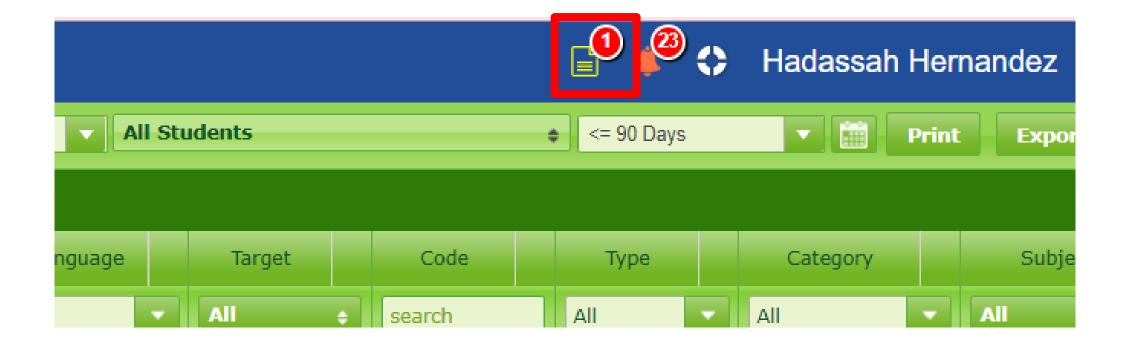
8. Click on the print button on the upper righthand corner.

l	= +		lauas	Sannen	nanue	~ •	
÷	iys	•	Print	E	Export		
	1	Pass	I	Fail	Tested		
Scope	%	Total	%	Total	%	Total	
3 selected 🗧	58.9	313	41.1	218	100.0	53	
C04	65.0	20	25.0	21	100	60	

9. From the menu, select one of the available options: "Kentro Data Wall Report" or "Kentro Data Wall Report with Student Name". Then, click "Print".



10. When the report is ready, a red button will appear on the report que. Click on it.



11. Download the report by clicking on the green arrow.

Report Queue Pre-made Reports ECDS				ECDS				
	Report Q	ieue						
1		R	eport Name		2 •	Description	Title	Note
	× se	arch				search	search	search
1	↓	i <u>tro Data Wall Report</u>				This report works best when TEA Standard is selected and a Series is tagged for the selected assessments. The data wall report reflects assessment data by campus and teacher with a focus on Domain I and II outcomes and minimum goal targets for students with a previous year STAAR result. The campus section will reflect teacher outcomes and the teacher section will reflect class (period) performance along with a student performance list for each assessment.		