WHERE TO GO TO ACCESS THE TELPAS VERIFIYING AND ASSEMBLY COURSES?

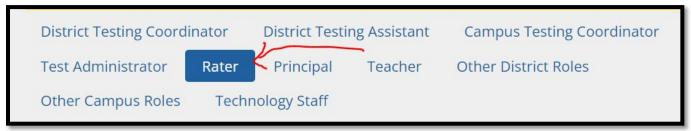
- 1) Go to www.texasassessment.gov
- 2) Select from BLACK Banner the "Educators" Tab



3) Scroll Down and Click on "Learning Management System" Card



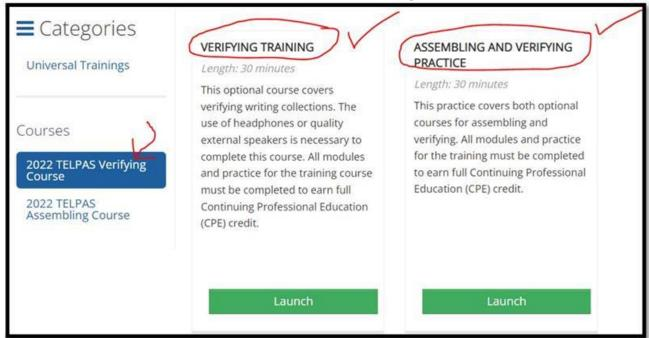
4) From the TOP of the screen select the "RATER" Tab



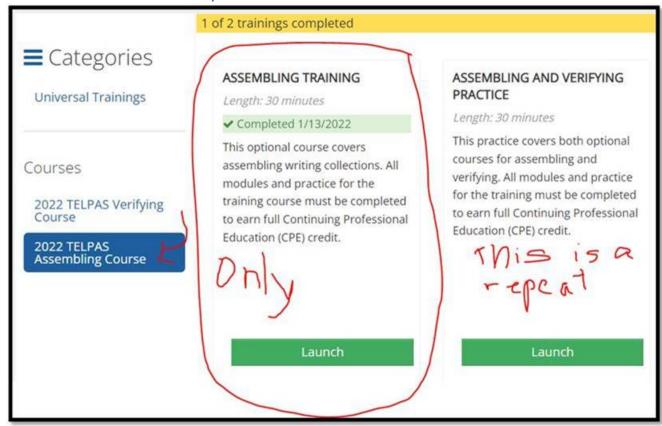
5) Under the "Categories" Section you will see the Available Courses as of right now. Only your Assembler/Verifier may access her trainings.



6) Select 2022 ELFAS Verifying Course and COMPLETE the VERIFYING TRAINING & the ASSEMBLING AND VERIFYING PRACTICE once they are completed, proceed to select the Assembling Course

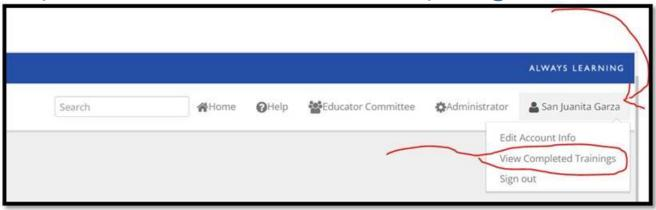


7) Now, click on 2022 IELPAS Assembling Course and COMPLETE the ASSEMBLING TRAINING, ONLY!



8) The following day, you may click on your displayed name at the top right corner, and select VIEW COMPLETED Trainings. The system does not display your completed trainings in "REAL" Time...this is why each staff member

will have to go into the LMS the following day to verify that training completion has been documented in the LMS System ©



9) It will be on this screen that you will be able to PRINT a copy of your certificate 3

